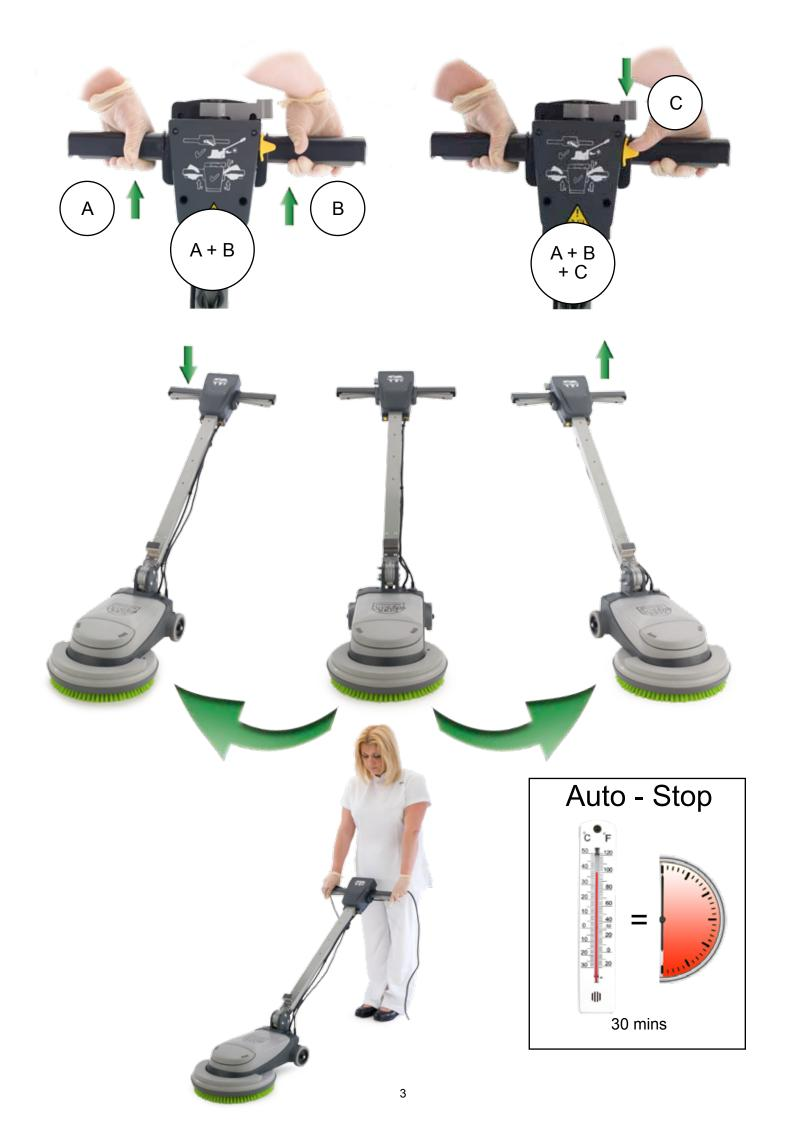
Owner Instructions




Original Instructions
Warning! Read instructions before using the machine




















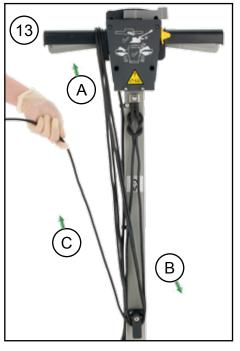






















Optional extra (FMA - 606101) NLL Solution Tank













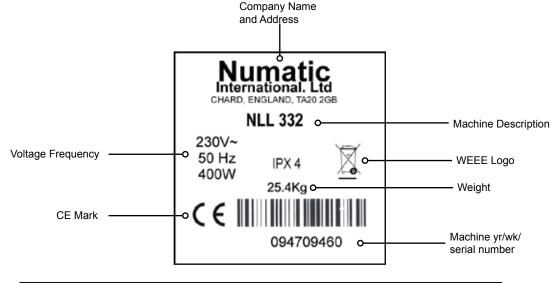


Dimensions





Rating Label



Safety Critical Components

Mains Lead

HO5VV-F x 15M x 3 x 1.0 mm²

Floor Machine, accessories and packaging should be sorted for environmentally - friendly recycling



Only for EU countries:

Do not dispose of Floor Machine into household waste! According to the European Directive 2002/96/EC on

Waste Electrical and Electronic Equipment and its incorporation into national law. Floor Machine that are no longer suitable for use must be separately collected and sent for recovery in an environmentally - friendly manner.

PPE

(personal protective equipment) that may be required for certain operations.







Safety Footwear

Hat Protection

Hi Viz Jacket

Safety Gloves



Dust / Allergens Protection

Eye Protection



Caution Floorsign

Ear Protection

NOTE:

A risk assessment should be conducted to decide what PPE should be worn.

Information for Floor Machines

CAUTION:

Read the instruction manual before using the appliance

NOTE:

This Product meets the requirements of BS EN 60335 - 2-67

This Machine is also suitable for commercial use, for example in hotels, schools, hospitals, factories, shops, rental businesses and offices for other the normal housekeeping purposes.

Care should be taken in the choice of chemicals, detergents and other liquids. Consult your supplier.

This appliance is not intended for use by persons (including children) with reduced physical sensory or mental capabilities, or lack of experience and knowledge.

Do's and Don'ts:

- DO Ensure only competent persons unpack/ assemble the machine.
- DO Keep your machine clean.
- DO Keep your brushes in good condition.
- DO Replace any worn or damaged parts immediately.
- DO Daily examine the mains lead for damage, such as cracking or aging. If damaged is found, replace the lead before further use.
- DO Only replace the mains lead with the correct Numatic approved replacement part.
- DO Ensure that the work area is clear of obstructions and/ or people.
- DO Ensure that the working area is well illuminated.
- DO Pre sweep the area to be cleaned.
- DON'T Use steam cleaners or pressure washers to clean the machine or use in the rain.
- DON'T attempt machine maintenance or cleaning unless the power plug has been removed from the supply outlet.
- DON'T Allow any inexperienced repairs. Contact your nearest service centre.
- DON'T Strain the mains lead or try to unplug by pulling on the mains lead.
- DON'T Leave the brush deck in the lowered position when not in use.
- DON'T Expect the machine to provide trouble free, reliable operation unless maintained correctly.
- DON'T Run the machine over any power cables during operation.

WARNING:

Operators shall be adequately instructed on the use of this machine.

This machine shall be disconnected from its power source (Remove plug from socket outlet.) During cleaning or maintenance or in the event of an accident and when replacing parts or converting the machine to another function. This machine is not suitable for picking up hazardous dust.

Do not allow supply cord to come into contact with the rotating brushes or pads

As with all electrical equipment care and attention must be exercised at all times during its use, in addition to ensuring that routine and preventive maintenance is carried out

Periodically in order to ensure its safe operation. Failure to carry out maintenance as necessary, including the replacement of parts to the correct standard could render the equipment unsafe and the manufacturer can accept no responsibility or liability in this respect.

When ordering spare parts always quote the model number / serial number specified on the rating plate.

This machine is for indoor use only.

The machine is not to be used or stored outdoors or in wet conditions.

Don't allow the machine to be used by inexperienced or unauthorised operators or without appropriate training.

Only use brushed provided with the appliance or those specified in the instruction manual.

The use of other brushes may impair safety.

A full range of brushes and accessories are available for this product.

Only use brushes or pads which are suitable for the correct operation of the machine for the specific task being preformed.

It is essential that this equipment is correct assembled and operated in accordance with current safety regulations. When using the equipment always ensure that all necessary precautions are taken to guarantee the safety of the operator and any other persons who may be affected.

Hazardous regulation information / Data.



Under certain uses, this machine may be subject to the Provision and Use of Work Equipment Regulations (council directive 89/655/EEC), Control of Substances Hazardous to Health

Regulations, Dangerous Substances and Explosive Atmospheres Regulations and other Safety Regulations (council directive 98/24/EC & 99/92/EC). User must ensure that their use of this machine for any purpose meets these requirements.

Regular inspection and maintenance of this machine in accordance with the manufacturer's recommendations and the above Regulations is essential for its functional and safe operation.

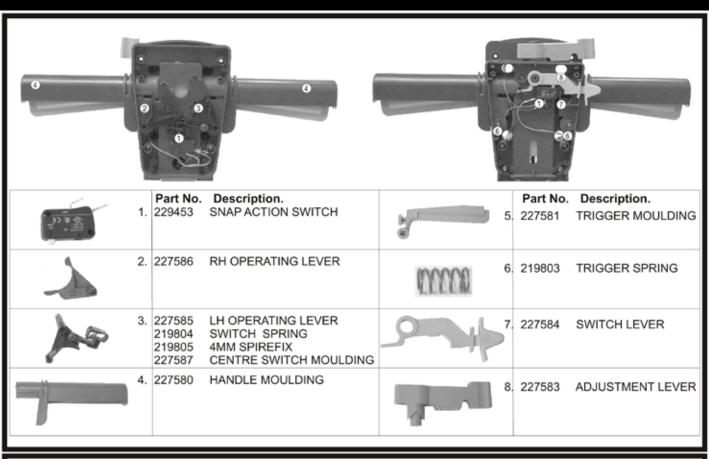
Model	Motor	Speed	Brush	Pad	Range	Weight	Sound Pressure dB(A)@1.7м	HAV M/S²	Dimensions
NLL 332	400W	200rpm	330mm	330mm	32m	18 kg	66.6	2.1	1185x580x450mm
NLL 415	400W	150rpm	400mm	360mm	32m	18.5 kg	63.1	1.0	1185x580x450mm
1111/2 11 14 1/1/2 2 2 2									

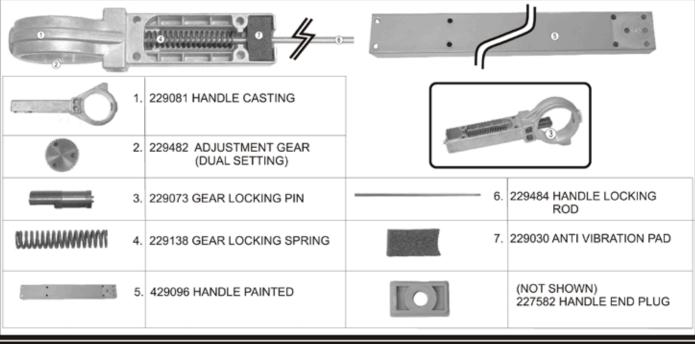
HAV = Hand Arm Vibration (uncertainty +/- 0.05ms²)

LoLine NLL 332 Accessories - 330mm 330mm 330mm Union Mix Polish Brush Polyscrub Brush 4- 5 1 FMA 606033 FMA 606104 330mm 330mm Nuloc Pad Drive Nyloscrub Brush Board 1 - 2 - 3 - 4 - 5 FMA 606556 606111 LoLine NLL 415 Accessories - 400mm 400mm 400mm Union Mix Polish Brush Polyscrub Brush 4 - 5 1 606102 606105 360mm 400mm Nuloc Pad Drive Nyloscrub Brush Board 1 1 - 2 - 3 - 4 - 5 606108 606112

LoLine	Floor Machine	Line Floor Machine Application Chart	art		
	Wet Scrubbing	Spray Cleaning	Light Spray Buffing	Low Gloss Polish	Meduim Gloss Polish
つかか	_	2	8	4	5
J	0	0	0	0	0
	NLL - 415	415			
	Wet	Spray	Light Spray	Low Gloss	Meduim Gloss
L	Scrubbing 1	Cleaning 2	Buffing 3	Polish 4	Polish 5
	0	×	×	0	×

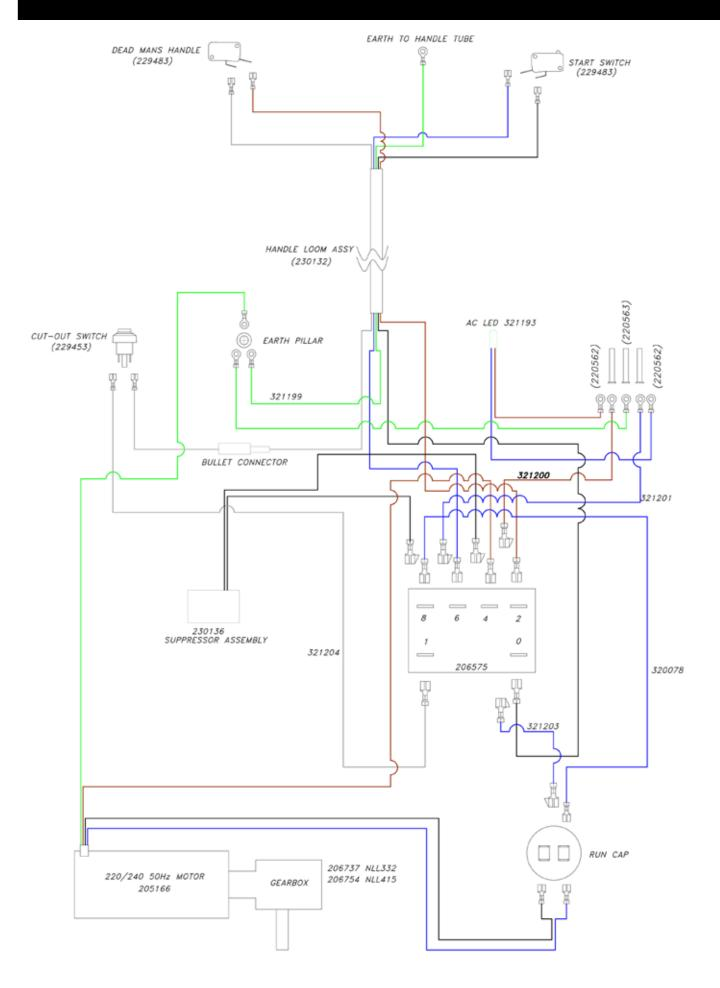
NLL 332 / NLL 415 Floorcare Accessories





30 V 3 mg/	206575 230V DC RELAY	8.	236071 236074	15.0MT x1.0MMx 3CORE CABLE (UK). 15.0MT x1.0MMx 3CORE CABLE (EURO).
	205285 10 uf MOTOR RUN CAPACITOR	0	219345 219891 329112 206723	EXTERNAL CIRCLIP WAVE WASHER GREY WHEEL AXLE
9 20	229454 HANDLE SWITCH			

NLL 332 / NLL 415 (Floor Machine) WD - 0341 (A08) 03.06.10





Numatic International Limited warrant to the original purchaser that its products are free of defects in both material or workmanship for the period shown below:-

Homecare and Cleancare Vacuum cleaners	2 Years
Rotary Floor Machines	2 Years
Twintec Auto Scrubber Dryer	1 Year
Vario Ride-On Scrubber Dryer 1 Year / 150	00 hours
Mopping, Compacts, Combi and Servocare Products	. 1 Year
Individual Accessories and Spare Parts	

Note: This warranty expressly excludes consumable parts such as carbon brushes, floor brushes, mops, batteries etc, that are considered replaceable from time to time during the normal working life of the machine.

- A. The warranty period commences from the date the goods are purchased.
- B. All warranty claims must be processed through the Dealer from whom the equipment was purchased. The Dealer will co-operate with the purchaser throughout the warranty claims procedure and will arrange any necessary repairs using genuine Numatic parts.
- C. If the original Dealer is no longer able to fulfil his obligations please contact Numatic International Limited with full details of the claim and proof of purchase so that this may be processed without delay.
- D. Any warranty claim can only relate to the specific part that is proven to be at fault and for which a replacement will be supplied but cannot be extended to constitute a claim against the complete machine.
- E. Numatic International will supply the Dealer with any warranty parts required, subject to the claim being validated, after return of the faulty items in accordance with Numatic International Limited's General Conditions of Sale.
- F. Claims will not be accepted if they are the result of fair wear and tear, misuse or abuse of any kind.
- G. No replacement will be given unless the appropriate evidence of the validity of the claim has been provided to the satisfaction of Numatic International Limited.
- H. Numatic International Limited reserve the right to charge for any unnecessary work carried out as a result of an invalid claim.
- I. No variation to this warranty may be made or implied by any member of Numatic International Limited or its Dealers unless such variation is in writing and authorised by the Company

Numatic International Limited. Chard, Somerset, TA20 2GB Telephone: 01460 68600 Fax: 01460 68458

© Numatic International Limited

EU Declaration of Conformity



EU DECLARATION OF CONFORMITY

We hereby declare under our sole responsibility that the following equipment fulfils all the relevant provisions of the following EU Directives:

Machinery Directive 2006/42/EC

EMC Directive 2004/108/EC

RoHS Directive 2011/65/EU

Machine Description:

Floor Machine

Type: NLL series

Manufactured by:

Numatic International Limited

Relevant standards upon which conformity is declared include:

IEC 60335-1 2001 + A1 2004 + A2 2006 + National

Deviations

IEC 60335-2.67 2002 + A1 2004

EN 55014-1:2006

EN55014-2:1997+A1

EN61000-3-2:2006

EN61000-3-3:1995+A1+A2

BS EN 50366:2003

A technical construction file for this equipment is retained at the manufacturer's address under the authorisation of the following signatory:

Name:Allyn Boyes

Position: Technical Manager

Signed:

Bur.

Date: 01 /01/2013

Numatic International Limited,

Chard, Somerset.

TA20 2GB

www.numatic.co.uk



DISTRIBUTED BY

